






S5AC THRU S5MC SURFACE MOUNT GLASS PASSIVATED RECTIFIER



Features

- Glass Passivated Die Construction
- Ideally Suited for Automatic Assembly
- Low Forward Voltage Drop
- Low Power Loss
- Built-in Strain Relief
- Plastic Case Material has UL Flammability Classification Rating 94V-0
- This is a Pb Free Device
- All SMC parts are traceable to the wafer lot
- Additional testing can be offered upon request

Circuit Diagram



Mechanical Data

- Case: SMC molded plastic
- Lead: Solder Plated , Solderable Per MIL-STD
- 750 ,Method 2026
- · Polarity: Color band denotes cathode end
- Weight: 0.21 grams

Maximum Ratings and Electrical Characteristics @TA=25°C unless otherwise specified

Characteristics	Symbol	S5AC	S5BC	S5DC	S5GC	S5JC	S5KC	S5MC	Units
Peak Repetitive Reverse Voltage Working Peak Reverse Voltage DC Blocking Voltage		50	100	200	400	600	800	1000	V
Maximum RMS voltage	V _{RMS}	35	70	140	280	420	560	700	V
Average Rectified Output Current @T _L = 75°C	lo				5.0				Α
Non-Repetitive Peak Forward Surge Current 8.3ms Single half sine-wave superimposed on rated load (JEDEC Method)	I _{FSM}				100				Α
Forward Voltage @ I _F = 5.0 A	V _F				1.15				V
Peak Reverse Current @T _A = 25°C At Rated DC Blocking Voltage @T _A = 125°C	I _{RM}				10 250				μA
Typical Junction Capacitance(Note2)	CJ				40				pF
Typical Thermal Resistance Junction to Lead (Note 3)	R _{θJL}	10			°C/W				
Operating and Storage Temperature Range	T _J ,T _{STG}			-65	to +150				°C

Note: 1. Measured at 1MHz and applied reverse voltage of 4.0V D.C.

2. Mounted on P.C.B. with 8.0mm² land areas.







Ratings and Characteristics Curves

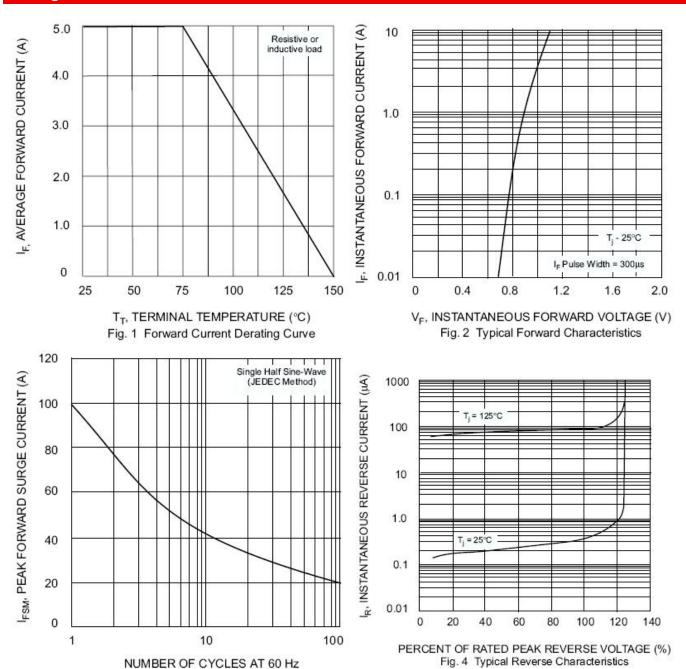


Fig. 3 Forward Surge Current Derating Curve

[•] China - Germany - Korea - Singapore - United States •

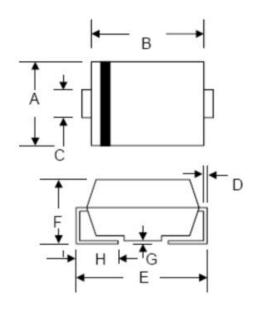
http://www.smc-diodes.com - sales@ smc-diodes.com •







Mechanical Dimensions SMC



SYMBOL	Millir	meters	Inches		
STIVIBUL	Min.	Max.	Min.	Max.	
А	5.59	6.22	0.220	0.245	
В	6.60	7.11	0.260	0.280	
С	2.90	3.20	0.114	0.126	
D	0.152	0.305	0.006	0.012	
Е	7.75	8.13	0.305	0.320	
F	2.00	2.62	0.079	0.103	
G	-	0.203	-	0.008	
Н	0.76	1.52	0.030	0.060	

Ordering Information

Device	Package	Shipping		
S5AC-S5MC	SMC (Pb-Free)	3000pcs / reel		

For information on tape and reel specifications, including part orientation and tape sizes, please refer to our tape and reel packaging specification.

Marking Diagram



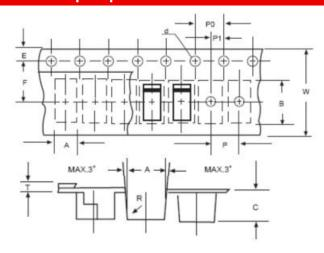
Where XXXXX is YYWWL

S5AC = Part Name YY = Year WW = Week L = Lot Number

Cautions: Molding resin

Epoxy resin UL:94V-0

Carrier Tape Specification SMC



SYMBOL	Millimeters			
	Min.	Max.		
Α	5.90	6.10		
В	8.20	8.40		
O	2.40	2.60		
d	1.40	1.60		
E	1.40	1.60		
F	7.60	7.70		
Р	7.90	8.10		
P0	3.90	4.10		
P1	3.90	4.10		
T	-	0.600		
W	15.80	16.20		

- China Germany Korea Singapore United States
 - http://www.smc-diodes.com sales@ smc-diodes.com •







DISCLAIMER:

- 1- The information given herein, including the specifications and dimensions, is subject to change without prior notice to improve product characteristics. Before ordering, purchasers are advised to contact the SMC Sangdest Microelectronics (Nanjing) Co., Ltd sales department for the latest version of the datasheet(s).
- 2- In cases where extremely high reliability is required (such as use in nuclear power control, aerospace and aviation, traffic equipment, medical equipment, and safety equipment), safety should be ensured by using semiconductor devices that feature assured safety or by means of users' fail-safe precautions or other arrangement.
- 3- In no event shall SMC Sangdest Microelectronics (Nanjing) Co., Ltd be liable for any damages that may result from an accident or any other cause during operation of the user's units according to the datasheet(s). SMC Sangdest Microelectronics (Nanjing) Co., Ltd assumes no responsibility for any intellectual property claims or any other problems that may result from applications of information, products or circuits described in the datasheets.
- 4- In no event shall SMC Sangdest Microelectronics (Nanjing) Co., Ltd be liable for any failure in a semiconductor device or any secondary damage resulting from use at a value exceeding the absolute maximum rating.
- 5- No license is granted by the datasheet(s) under any patents or other rights of any third party or SMC Sangdest Microelectronics (Nanjing) Co., Ltd.
- 6- The datasheet(s) may not be reproduced or duplicated, in any form, in whole or part, without the expressed written permission of SMC Sangdest Microelectronics (Nanjing) Co., Ltd.
- 7- The products (technologies) described in the datasheet(s) are not to be provided to any party whose purpose in their application will hinder maintenance of international peace and safety nor are they to be applied to that purpose by their direct purchasers or any third party. When exporting these products (technologies), the necessary procedures are to be taken in accordance with related laws and regulations.